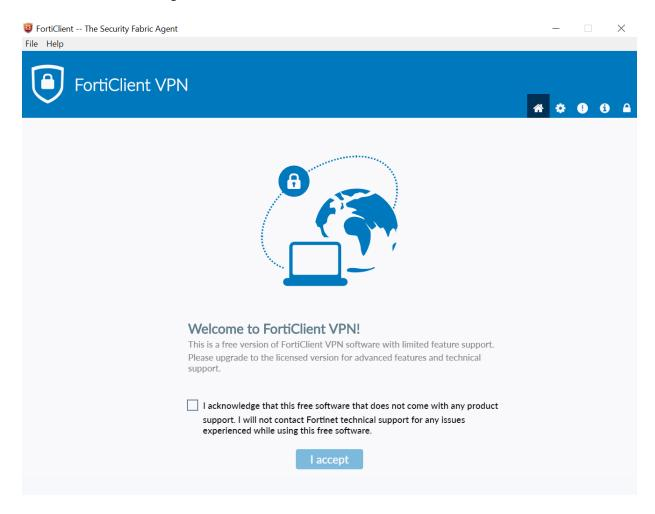
Please go to https://www.forticlient.com/downloads.

Select



Once installed run the program.

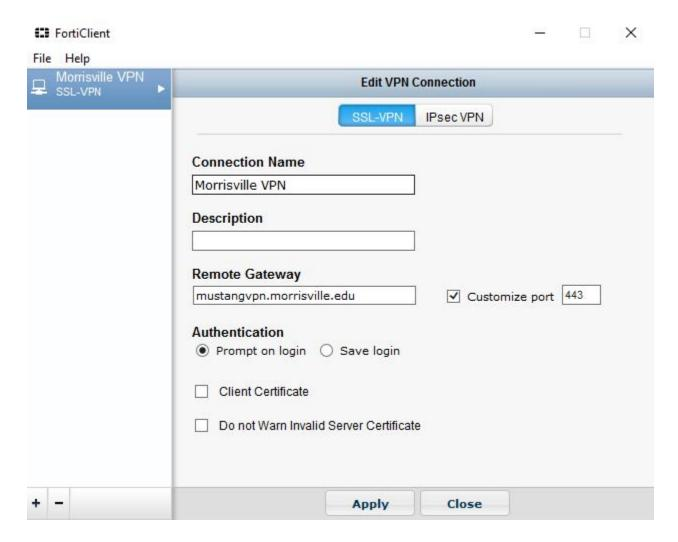
You'll have to acknowledge the EULA.



And then you will see a screen with ' Configure VPN ' click on it.

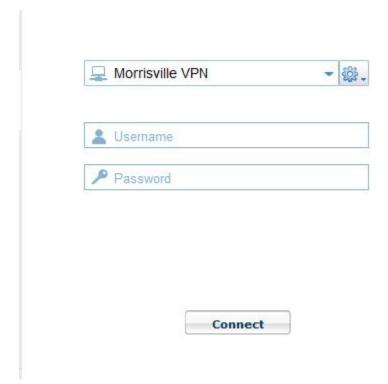


You will be prompted to fill out settings. Below is what you should have as the settings.



Make sure to click 'Apply'

Once you hit apply you should see your connection name in a drop down menu. You'll need to log in using your Morrisville credentials.



You should have a green checkmark come up in your system tray or a window come up confirming your connection.